

YOUR TABLETOP WILL REACH NEW HEIGHTS

Manual height adjustable system allows you to easily adjust the tabletop for the perfect working height for people sitting or standing by using a handle.

An economic way of providing instant height adjustment, but requiring more effort than the FlexiElectric.

Corner solutions make it possible to have the hob, sink and preparation area adjustable all together.

The Flexi systems are ideal for private homes, schools, training kitchens, nursing homes, homes for elderly people and for people with disabilities.





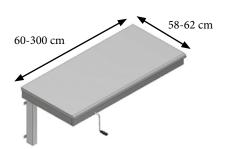
FLEXIMANUAL/FLEXICORNER

Max. load: Height Length: Colour: 150 kg evenly distributed 65-95 cm 60-300 cm RAL 9010

FlexiManual – standard frame for worktop

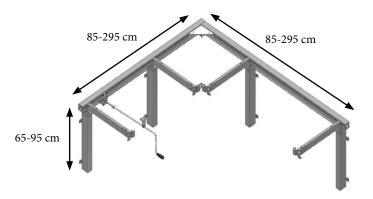


FlexiManual – including worktop and fascia

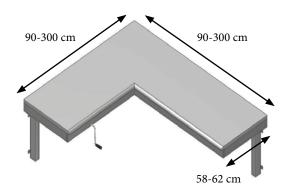


| MODELS/ITEM | 30-65060/ | 30-65105/ | 30-65155/ | 30-65205/ | 30-65255/ |
|----------------------|-----------|------------|------------|------------|------------|
| | 30-65100 | 30-65150 | 30-65200 | 30-65250 | 30-65300 |
| LENGTH OF WORKTOP | 60-100 cm | 105-150 cm | 155-200 cm | 205-250 cm | 255-300 cm |

FlexiManual Corner – standard frame for worktop



FlexiManual Corner – including worktop and fascia



ACCESSORIES

Support arms for worktop, depth 34-72 cm 30-67619 – 30-67624





Sink A-400, incl. insulation plate 30-45007 – 40x34x14.5 cm 30-45008 – 40x34x10 cm









Tips:

- In general the frame is 5 cm shorter than the tabletop.
- We recommend fascia height for 6-8 cm under the tabletop in order to hide the tabletop support arms.
- You can easily dismount the handle.



