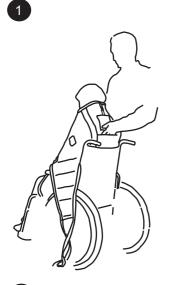
Basic Low

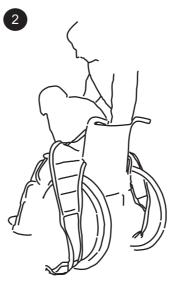
Let the sling rest on the user's shoulders and on the back rest cushion and pushing handles of the wheelchair. The centre band shall follow the user's spine to ensure centering of the sling.





Place the leg straps at right angles under the thigh. If the user's legs are too heavy to lift, slide the leg strap under the thigh by pressing one hand on the fabric between the sling inside and the thigh and pulling the leg strap in position with the other hand. In order to avoid strain on your arms and back remember to use your legs to perform the lift by standing with legs apart using the weight transfer technique.

Let the user lean forward alternatively gently push the user forward. Put the hand in the pocket on the back of the sling and let the hand follow the spine as far as to the coccyx.

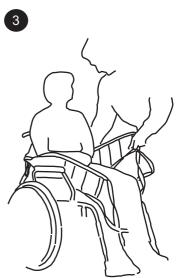




Check that the top set of straps and the leg straps are of equal length, to ensure that the lifting is performed simultane-ously on all 4 straps.

<u>Guldmann</u>[™]

Place your hand between the inside of the sling and the user's hip at the back cushion of the wheelchair and press the sling down to upper side of seat cushion. While one hand remains in this position you pull the leg strap towards the knee with the other hand.





If convenient to the user, support the upper side of the knee. The user's degree of functional disorder decides whether the arms should be placed inside or outside the sling. A person having the hemi-plegia must always keep his arm inside the sling.

taylordolman

tel: 0845 838 0600 email: info@taylordolman.com www.taylordolman.com